

2021-22:

\$148,760 **Choice Grants Awarded** 

\$220,323 **Opportunity Grants Awarded** 

\$536,995 **Tuition Grants Awarded** 

\$906,078 **Total Grants Awarded** 

> \$13.9M External Scholarships, Grants & Aid

Since 2009:

5.833

Say Yes Scholars

\$13.8M

Total Say Yes Scholarships

\$174M

Cumulative External Aid



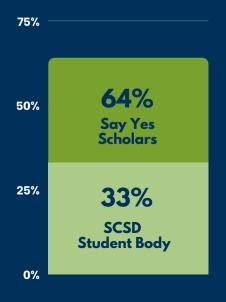
6% of the Class of 2021 completed a Say Yes application



of Say Yes applicants enrolled in college Fall 2021

The graphics in this section represent the entire Syracuse City School District student body to measure the effectiveness of Say Yes Syracuse's effort to encourage a college-going culture.

## 1st to 2nd Year **Persistence**



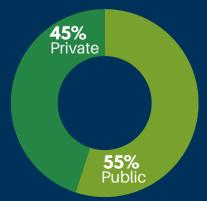
## Public vs. Private Universities

2-Year vs. 4-Year

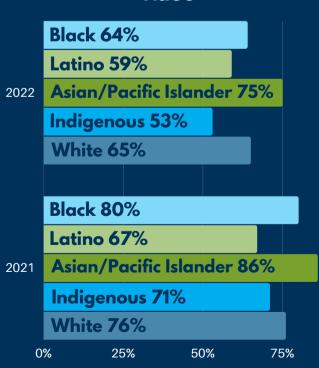
Universities

37%

2-Year



## **High School Graduation Rate by** Race



Matriculation rates are provided by the National Student Clearinghouse.